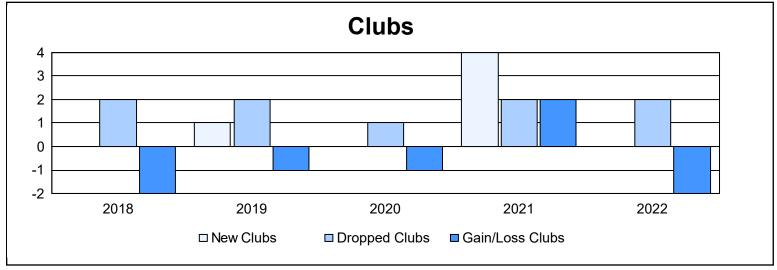
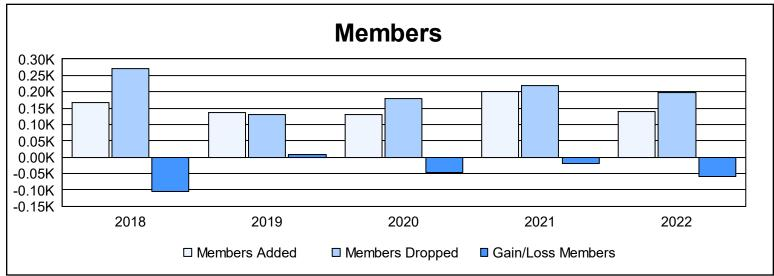
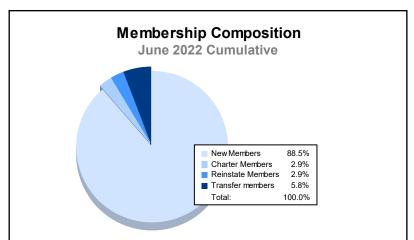
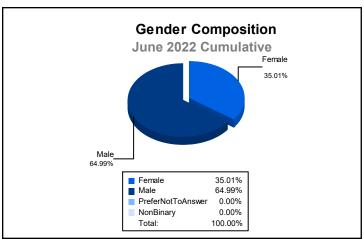
District 14 A As of June 2022 Cumulative

Year	New Clubs	Dropped Clubs	Gain/ Loss Clubs	New Members	Charter Members	Reinstate Members	Transfer Members	Total Member Added	Total Members Dropped	Gain/ Loss Members
2017-2018	0	2	-2	151	10	2	3	166	271	-105
2018-2019	1	2	-1	91	29	15	2	137	129	8
2019-2020	0	1	-1	123	3	0	4	130	178	-48
2020-2021	4	2	2	43	141	9	8	201	220	-19
2021-2022	0	2	-2	123	4	4	8	139	197	-58
Average	1	2	-1	106	37	6	5	155	199	-44









MBR0065 Page 2 of 2 8/10/2022 3:04:44PM